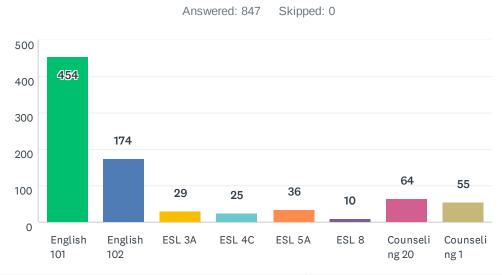
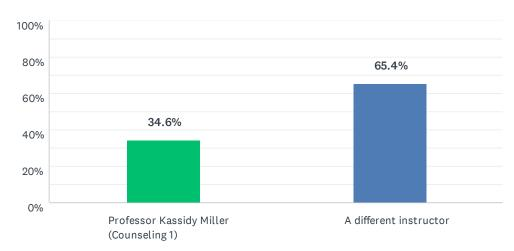
Q1 Which class are you taking this survey for? Please base your response on this class.



ANSWER CHOICES	RESPONSES	
English 101	53.6% 4	154
English 102	20.5% 1	174
ESL 3A	3.4%	29
ESL 4C	3.0%	25
ESL 5A	4.3%	36
ESL 8	1.2%	10
Counseling 20	7.6%	64
Counseling 1	6.5%	55
TOTAL	8	347

Q2 Your instructor for this class is:

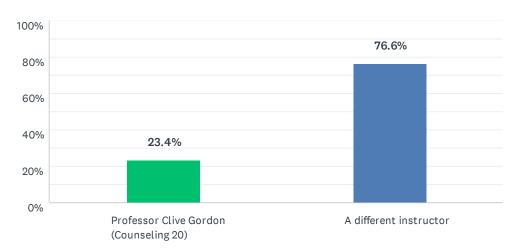
Answered: 52 Skipped: 795



ANSWER CHOICES	RESPONSES	
Professor Kassidy Miller (Counseling 1)	34.6%	18
A different instructor	65.4%	34
TOTAL		52

Q3 Your instructor for this class is:

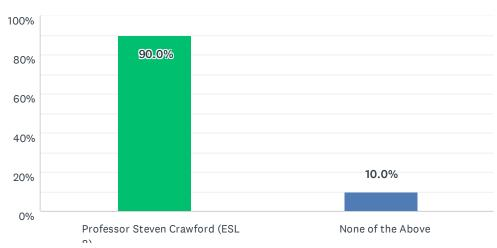
Answered: 64 Skipped: 783



ANSWER CHOICES	RESPONSES	
Professor Clive Gordon (Counseling 20)	23.4%	15
A different instructor	76.6%	49
TOTAL		64

Q4 Your instructor for this class is:

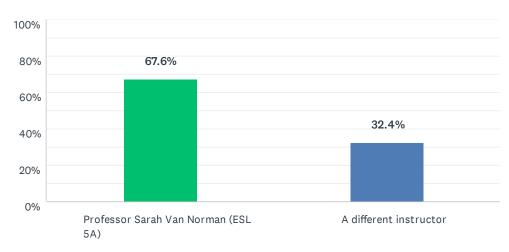
Answered: 10 Skipped: 837



ANSWER CHOICES	RESPONSES	
Professor Steven Crawford (ESL 8)	90.0%	9
None of the Above	10.0%	1
TOTAL		10

Q5 Your instructor for this class is:

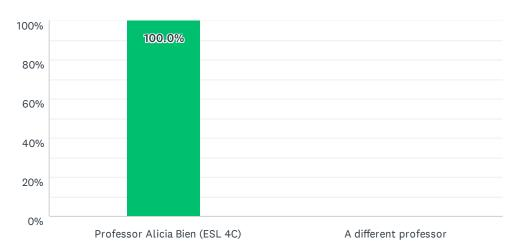
Answered: 34 Skipped: 813



ANSWER CHOICES	RESPONSES	
Professor Sarah Van Norman (ESL 5A)	67.6%	23
A different instructor	32.4%	11
TOTAL		34

Q6 Your instructor for this class is:

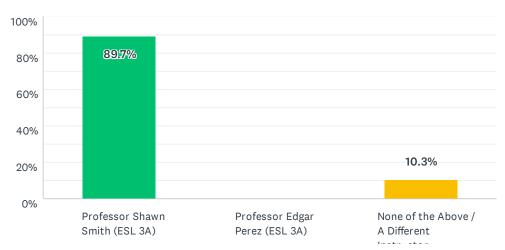
Answered: 24 Skipped: 823



ANSWER CHOICES	RESPONSES	
Professor Alicia Bien (ESL 4C)	100.0%	24
A different professor	0.0%	0
TOTAL		24

Q7 Your instructor for this class is:

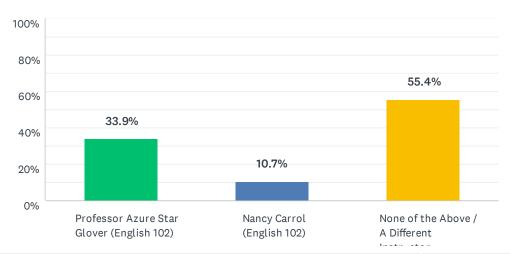
Answered: 29 Skipped: 818



ANSWER CHOICES	RESPONSES	
Professor Shawn Smith (ESL 3A)	89.7%	26
Professor Edgar Perez (ESL 3A)	0.0%	0
None of the Above / A Different Instructor	10.3%	3
TOTAL		29

Q8 Your instructor for this class is:

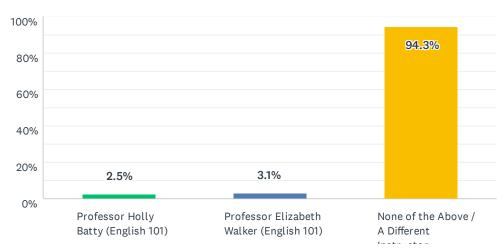
Answered: 168 Skipped: 679



ANSWER CHOICES	RESPONSES	
Professor Azure Star Glover (English 102)	33.9%	57
Nancy Carrol (English 102)	10.7%	18
None of the Above / A Different Instructor	55.4%	93
TOTAL		168

Q9 Your instructor for this class is:

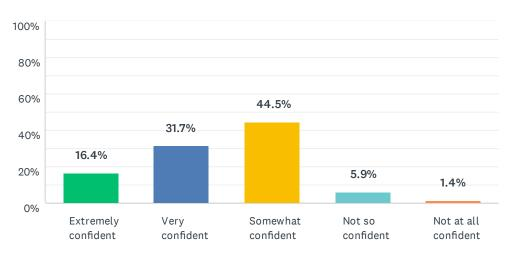
Answered: 353 Skipped: 494



ANSWER CHOICES	RESPONSES	
Professor Holly Batty (English 101)	2.5%	9
Professor Elizabeth Walker (English 101)	3.1%	11
None of the Above / A Different Instructor	94.3%	333
TOTAL		353

Q10 How confident do you feel in your ability to find appropriate sources for your LAVC research papers/projects?

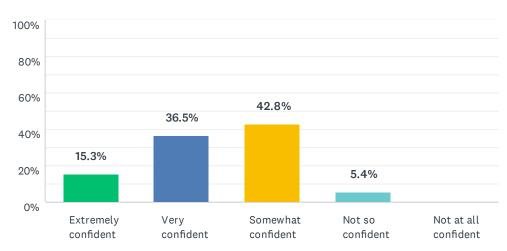




ANSWER CHOICES	RESPONSES	
Extremely confident	16.4%	58
Very confident	31.7%	112
Somewhat confident	44.5%	157
Not so confident	5.9%	21
Not at all confident	1.4%	5
TOTAL		353

Q11 How confident do you feel in your ability to evaluate the credibility of sources you find online?

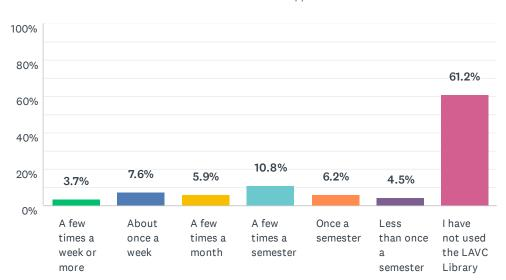




ANSWER CHOICES	RESPONSES	
Extremely confident	15.3%	54
Very confident	36.5%	129
Somewhat confident	42.8%	151
Not so confident	5.4%	19
Not at all confident	0.0%	0
TOTAL		353

Q12 How frequently do you use the LAVC Library (online or in-person)?

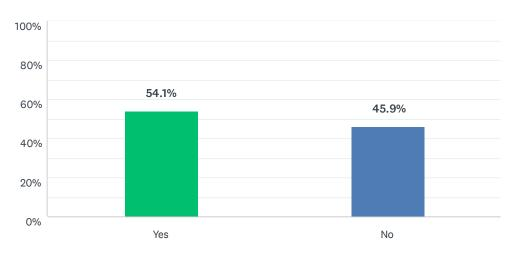




ANSWER CHOICES	RESPONSES	
A few times a week or more	3.7%	13
About once a week	7.6%	27
A few times a month	5.9%	21
A few times a semester	10.8%	38
Once a semester	6.2%	22
Less than once a semester	4.5%	16
I have not used the LAVC Library	61.2%	216
TOTAL		353

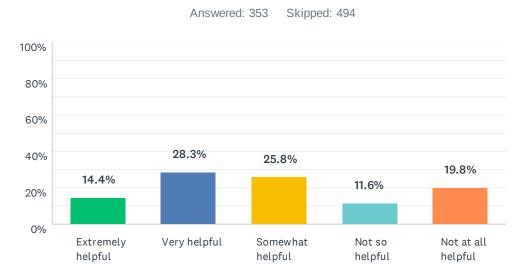
Q13 Did your English 101 class include videos, tutorials, or other instructional materials from the LAVC Library?





ANSWER CHOICES	RESPONSES	
Yes	54.1%	191
No	45.9%	162
TOTAL		353

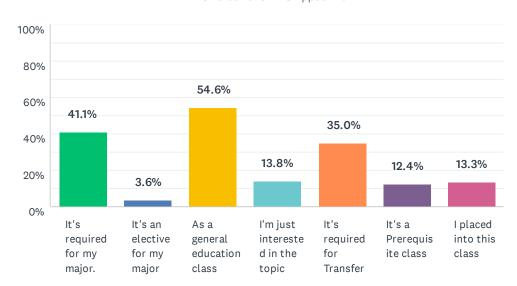
Q14 If Yes, how helpful did you find these videos, tutorials, or other instructional materials from the LAVC Library?



ANSWER CHOICES	RESPONSES	
Extremely helpful	14.4%	51
Very helpful	28.3%	100
Somewhat helpful	25.8%	91
Not so helpful	11.6%	41
Not at all helpful	19.8%	70
TOTAL		353

Q15 Why are you taking this class? (Mark all that apply)

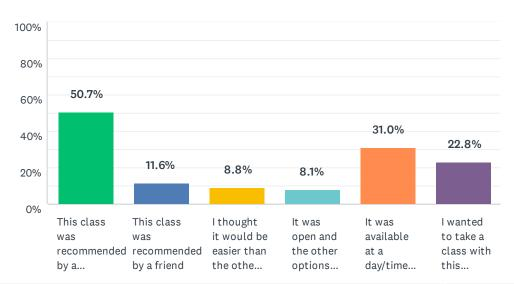




ANSWER CHOICES	RESPONSES	
It's required for my major.	41.1%	265
It's an elective for my major	3.6%	23
As a general education class	54.6%	352
I'm just interested in the topic	13.8%	89
It's required for Transfer	35.0%	226
It's a Prerequisite class	12.4%	80
I placed into this class	13.3%	86
Total Respondents: 645		

Q16 Why did you choose to take this specific class instead of a different class? (Mark all that apply)

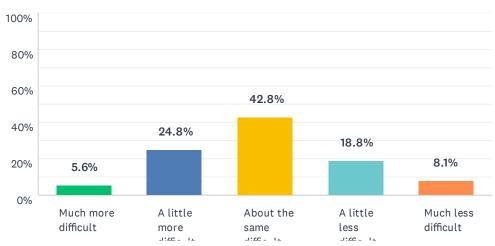




ANSWER CHOICES	RESPONSES	
This class was recommended by a counselor	50.7%	327
This class was recommended by a friend	11.6%	75
I thought it would be easier than the other options	8.8%	57
It was open and the other options were closed	8.1%	52
It was available at a day/time I could take it	31.0%	200
I wanted to take a class with this instructor	22.8%	147
Total Respondents: 645		

Q17 How would you rate the difficulty of this class relative to other classes you've taken?

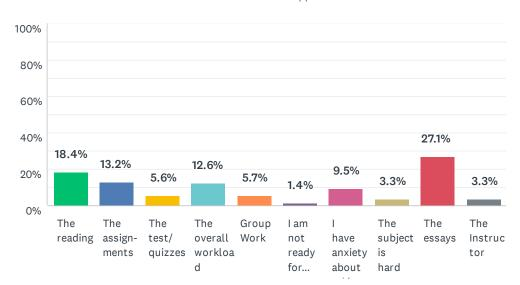




ANSWER CHOICES	RESPONSES	
Much more difficult	5.6%	36
A little more difficult	24.8%	160
About the same difficulty	42.8%	276
A little less difficult	18.8%	121
Much less difficult	8.1%	52
TOTAL		645

Q18 What was the most difficult part of this class? (Mark all that apply)

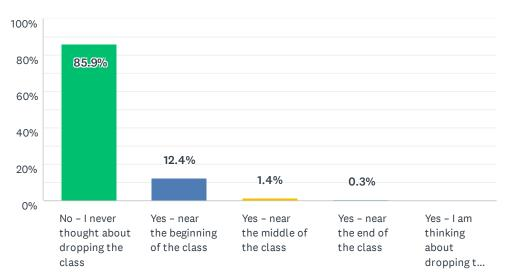




ANSWER CHOICES	RESPONSES	
The reading	18.4%	119
The assign-ments	13.2%	85
The test/ quizzes	5.6%	36
The overall workload	12.6%	81
Group Work	5.7%	37
I am not ready for this class	1.4%	9
I have anxiety about taking this class	9.5%	61
The subject is hard to under-stand	3.3%	21
The essays	27.1%	175
The Instructor	3.3%	21
TOTAL		645

Q19 Was there a point where you thought about dropping the class?

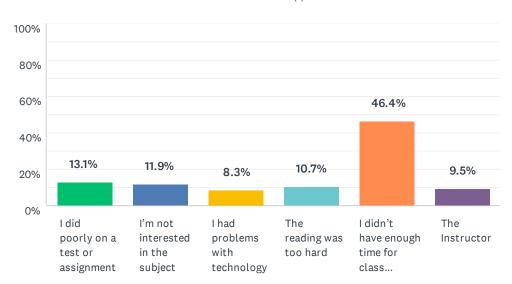




ANSWER CHOICES	RESPONSES	
No – I never thought about dropping the class	85.9%	554
Yes – near the beginning of the class	12.4%	80
Yes – near the middle of the class	1.4%	9
Yes – near the end of the class	0.3%	2
Yes – I am thinking about dropping the class now	0.0%	0
TOTAL		645

Q20 Why did you think about dropping the class?

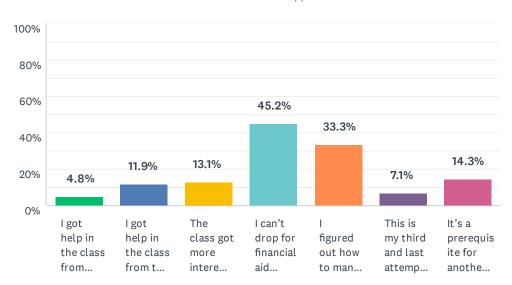




ANSWER CHOICES	RESPONSES	
I did poorly on a test or assignment	13.1%	11
I'm not interested in the subject	11.9%	10
I had problems with technology	8.3%	7
The reading was too hard	10.7%	9
I didn't have enough time for class because of work/life demands	46.4%	39
The Instructor	9.5%	8
TOTAL		84

Q21 Why did you decide to stay in the class? (Mark all that apply)

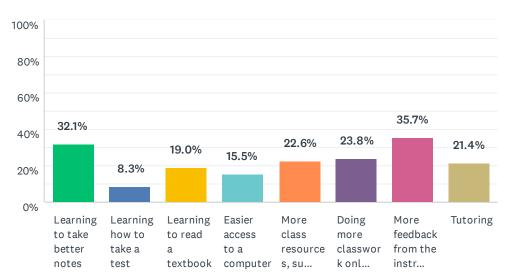




ANSWER CHOICES	RESPONSES	
I got help in the class from tutoring	4.8%	4
I got help in the class from the instructor	11.9%	10
The class got more interesting	13.1%	11
I can't drop for financial aid reasons	45.2%	38
I figured out how to manage my work/life demands better	33.3%	28
This is my third and last attempt at this class	7.1%	6
It's a prerequisite for another class	14.3%	12
Total Respondents: 84		

Q22 What would have helped you do better in this class? (Mark all that apply)

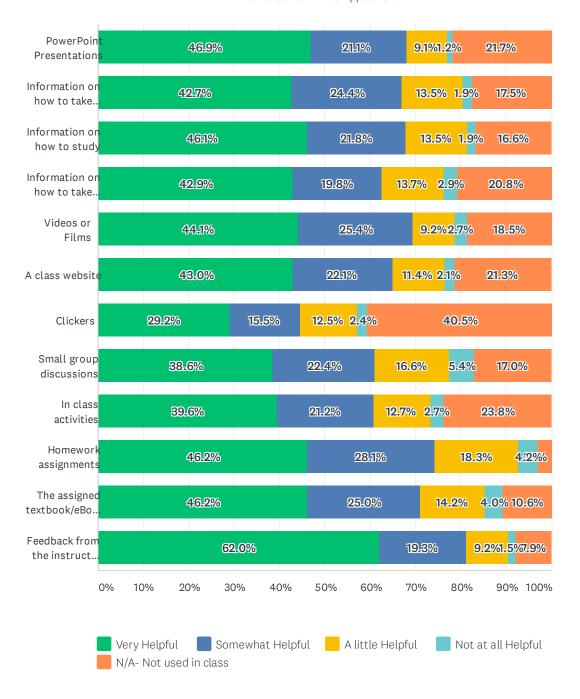




ANSWER CHOICES	RESPONSES	
Learning to take better notes	32.1%	27
Learning how to take a test	8.3%	7
Learning to read a textbook	19.0%	16
Easier access to a computer	15.5%	13
More class resources, such as the textbook, being available online	22.6%	19
Doing more classwork online and doing activities or discussions in-person	23.8%	20
More feedback from the instructor on my assignment and exams	35.7%	30
Tutoring	21.4%	18
Total Respondents: 84		

Q23 How helpful did you find the following in this class?

Answered: 527 Skipped: 320

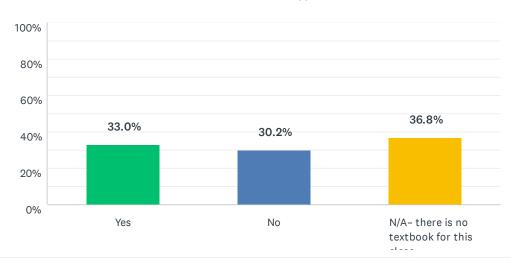


TIA Student Survey Fall 2020 - Week 3

	VERY HELPFUL	SOMEWHAT HELPFUL	A LITTLE HELPFUL	NOT AT ALL HELPFUL	N/A- NOT USED IN CLASS	TOTAL	WEIGHTED AVERAGE
PowerPoint Presentations	46.9% 242	21.1% 109	9.1% 47	1.2% 6	21.7% 112	516	2.30
Information on how to take notes	42.7% 222	24.4% 127	13.5% 70	1.9% 10	17.5% 91	520	2.27
Information on how to study	46.1% 239	21.8% 113	13.5% 70	1.9% 10	16.6% 86	518	2.21
Information on how to take tests	42.9% 223	19.8% 103	13.7% 71	2.9% 15	20.8% 108	520	2.39
Videos or Films	44.1% 229	25.4% 132	9.2% 48	2.7% 14	18.5% 96	519	2.26
A class website	43.0% 222	22.1% 114	11.4% 59	2.1%	21.3% 110	516	2.37
Clickers	29.2% 147	15.5% 78	12.5% 63	2.4%	40.5% 204	504	3.10
Small group discussions	38.6% 200	22.4% 116	16.6% 86	5.4% 28	17.0% 88	518	2.40
In class activities	39.6% 203	21.2% 109	12.7% 65	2.7%	23.8% 122	513	2.50
Homework assignments	46.2% 240	28.1% 146	18.3% 95	4.2% 22	3.1% 16	519	1.90
The assigned textbook/eBook/other readings	46.2% 240	25.0% 130	14.2% 74	4.0% 21	10.6% 55	520	2.08
Feedback from the instructor on my work	62.0% 322	19.3% 100	9.2% 48	1.5%	7.9% 41	519	1.74

Q24 Did you buy the textbook for this class?

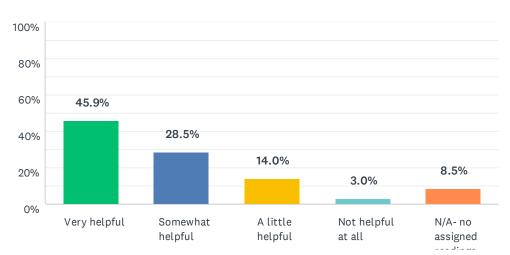
Answered: 527 Skipped: 320



ANSWER CHOICES	RESPONSES	
Yes	33.0%	174
No	30.2%	159
N/A- there is no textbook for this class	36.8%	194
TOTAL		527

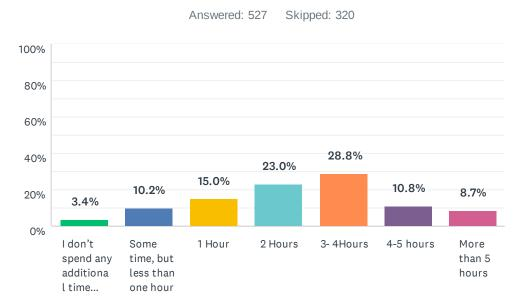
Q25 How helpful were the assigned readings (e.g. textbook, articles) for this class?





ANSWER CHOICES	RESPONSES	
Very helpful	45.9%	242
Somewhat helpful	28.5%	150
A little helpful	14.0%	74
Not helpful at all	3.0%	16
N/A- no assigned readings	8.5%	45
TOTAL		527

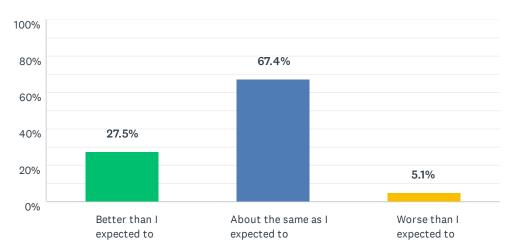
Q26 On average how many hours a week did you spend outside of class time (e.g. reading, studying)?



ANSWER CHOICES	RESPONSES	
I don't spend any additional time on this class	3.4%	18
Some time, but less than one hour	10.2%	54
1 Hour	15.0%	79
2 Hours	23.0%	121
3- 4Hours	28.8%	152
4-5 hours	10.8%	57
More than 5 hours	8.7%	46
TOTAL		527

Q27 How well do you think you did in this class?

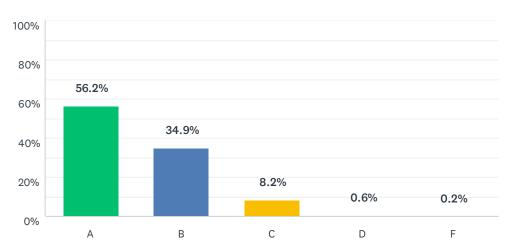




ANSWER CHOICES	RESPONSES	
Better than I expected to	27.5%	145
About the same as I expected to	67.4%	355
Worse than I expected to	5.1%	27
TOTAL		527

Q28 What grade do you think you will get in this class?

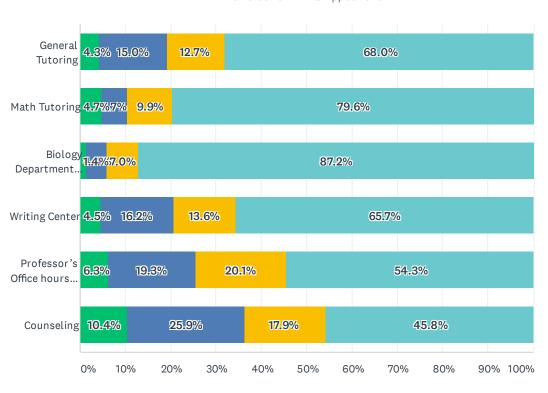
Answered: 527 Skipped: 320



ANSWER CHOICES	RESPONSES	
A	56.2% 29	6
В	34.9% 18	4
С	8.2% 4	.3
D	0.6%	3
F	0.2%	1
TOTAL	52	7

Q29 Which of the following Campus resources did you use?





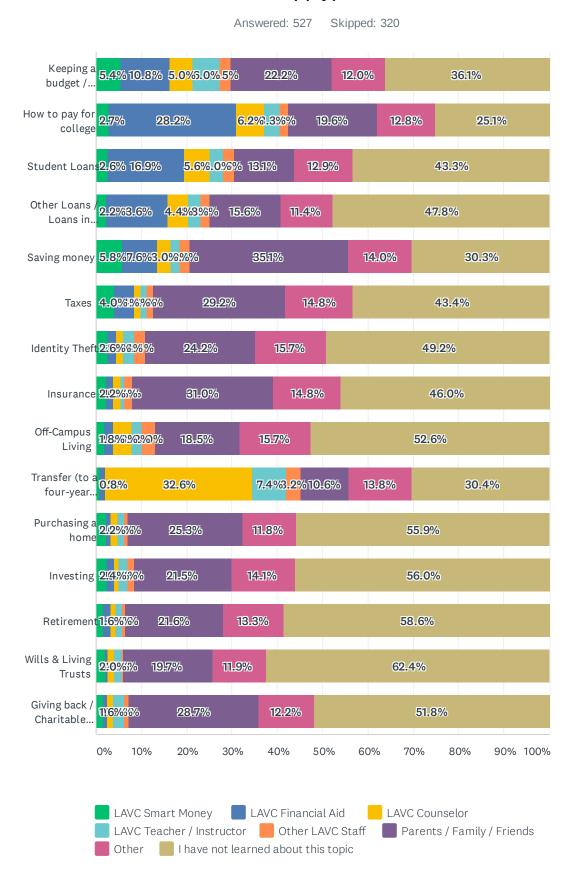
_	_			
Frequently		Sometimes	Rarely	Never
Troquonity		Comocimico	i tai oty	110101

	FREQUENTLY	SOMETIMES	RARELY	NEVER	TOTAL	WEIGHTED AVERAGE
General Tutoring	4.3% 22	15.0% 77	12.7% 65	68.0% 349	513	3.44
Math Tutoring	4.7% 24	5.7% 29	9.9% 50	79.6% 403	506	3.64
Biology Department Tutoring	1.4%	4.4% 22	7.0% 35	87.2% 436	500	3.80
Writing Center	4.5% 23	16.2% 82	13.6% 69	65.7% 333	507	3.40
Professor's Office hours (student drop in hours)	6.3% 32	19.3% 98	20.1% 102	54.3% 276	508	3.22
Counseling	10.4% 53	25.9% 132	17.9% 91	45.8% 233	509	2.99

Q30 Do you have any suggestions for how to help students succeed in this class?

Answered: 199 Skipped: 648

Q31 Where have you learned about the following topics? (Mark all that apply)



	LAVC SMART MONEY	LAVC FINANCIAL AID	LAVC COUNSELOR	LAVC TEACHER / INSTRUCTOR	OTHER LAVC STAFF	PARENTS / FAMILY / FRIENDS	OTHER	I HAVE NOT LEARNED ABOUT THIS TOPIC	TOTAL
Keeping a budget / Personal budgeting	5.4% 28	10.8% 56	5.0% 26	6.0%	2.5%	22.2% 115	12.0% 62	36.1% 187	518
How to pay for college	2.7% 14	28.2% 145	6.2% 32	3.3% 17	1.9% 10	19.6% 101	12.8% 66	25.1% 129	514
Student Loans	2.6% 13	16.9% 85	5.6% 28	3.0% 15	2.6% 13	13.1% 66	12.9% 65	43.3% 218	503
Other Loans / Loans in general	2.2%	13.6% 68	4.4% 22	2.8% 14	2.2%	15.6% 78	11.4% 57	47.8% 239	500
Saving money	5.8% 29	7.6% 38	3.0% 15	2.0% 10	2.2% 11	35.1% 175	14.0% 70	30.3% 151	499
Taxes	4.0% 20	4.4% 22	1.4%	1.4%	1.4% 7	29.2% 146	14.8% 74	43.4% 217	500
Identity Theft	2.6% 13	1.8%	1.6%	2.4% 12	2.4%	24.2% 120	15.7% 78	49.2% 244	496
Insurance	2.2% 11	1.6%	1.6%	0.8%	1.8%	31.0% 153	14.8% 73	46.0% 227	493
Off- Campus Living	1.8%	2.0%	4.0% 20	2.2% 11	3.0% 15	18.5% 92	15.7% 78	52.6% 261	496
Transfer (to a four- year college)	0.8%	1.2% 6	32.6% 163	7.4% 37	3.2% 16	10.6% 53	13.8% 69	30.4% 152	500
Purchasing a home	2.2% 11	1.0%	1.6%	1.4%	0.8%	25.3% 126	11.8% 59	55.9% 279	499
Investing	2.4% 12	1.6%	1.0%	2.0%	1.4% 7	21.5% 107	14.1% 70	56.0% 279	498
Retirement	1.6%	1.6%	1.2%	1.4%	0.6%	21.6% 107	13.3% 66	58.6% 290	495
Wills & Living Trusts	2.0%	0.6%	1.4% 7	1.6%	0.4%	19.7% 98	11.9% 59	62.4%	497
Giving back / Charitable donation	1.6%	0.8%	1.4%	2.4% 12	1.0% 5	28.7% 143	12.2% 61	51.8% 258	498